

### **Tourism in Q1 2020**

Data on Mazowieckie Voivodship and Warsaw capital city



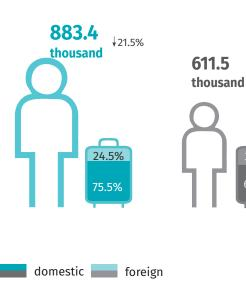
@Warszawa\_STAT

Mazowieckie Voivodship

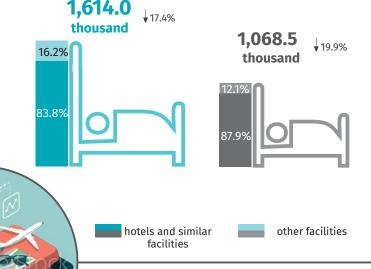
Warsaw capital city

▼22.3%

# Tourists accommodated in tourist accommodation establishments




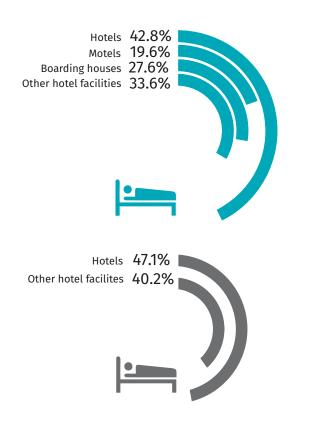
## Nights spent in tourist accommodation establishments



### Foreign tourists by selected countries in thousands

# Occupancy rate of rooms in hotels and similar facilities







↑ increase/decrease compared to the corresponding period of previous year When publishing Statistical Office data - please indicate the source.



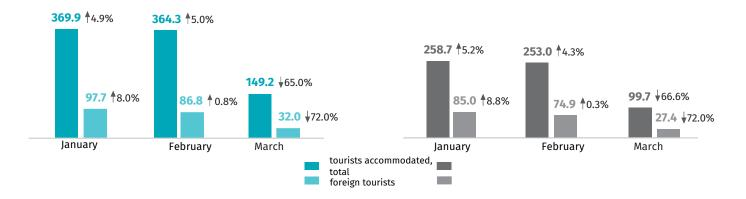
Data on Mazowieckie Voivodship and Warsaw capital city



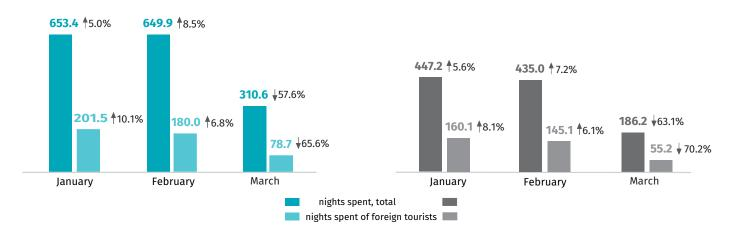
Mazowieckie Voivodship

Warsaw capital city

#### Tourists accommodated in tourist accommodation establishments in thousands



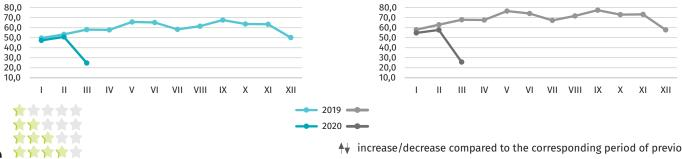
#### Nights spent in tourist accommodation establishments in thousands



### Occupancy rate of bed places in accommodation establishments in %



### Occupancy rate of rooms in hotels and similar facilities in %



↑ increase/decrease compared to the corresponding period of previous year When publishing Statistical Office data - please indicate the source.