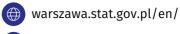
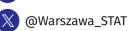


## **Residential construction** in Mazowieckie Voivodship in 2024







## **Dwellings completed**



38 412

**↓** 11.6%

71.7% for sale or rent

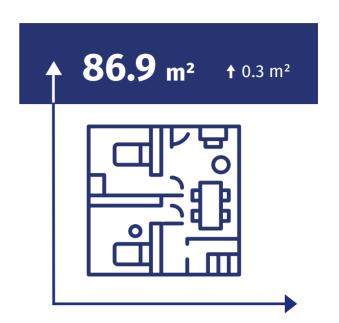
private

26.4%

1.9%

other

## Average usuful floor area of a dwelling



## **Dwellings completed** 2022 2023 2024 **99999** 11 026 **PPPP** 9 108 **PPP** 9002 **PPPPP** 11 051 **PPPP** 9478 **PPPP** 8 306 Q2 **PPPPP** 10 985 **PPPP** 9 336 **PPPP** 9 263 Q3 **PPPPPP** 13 566 **PPPPP** 12 051 **PPPP** 11 841 = 2 000 Q4

59 399

**1** 32.2%

**Dwellings for which permits** have been granted or which have been registered with a construction project





(in persons)

77.9% 93 348



**Average employment** 

in construction

45 175 Dwellings in which construction has begun



73.0% for sale or rent 26.1% 0.9% other

**Average** wages and salaries in construction

**PLN 9 601**