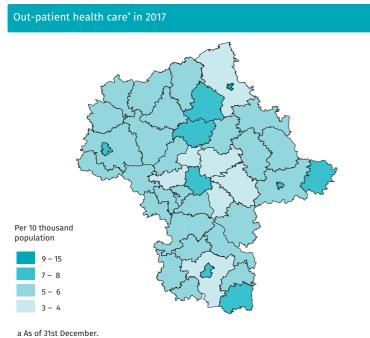


7th April World Health Day Universal health care

Data for Mazowieckie Voivodship



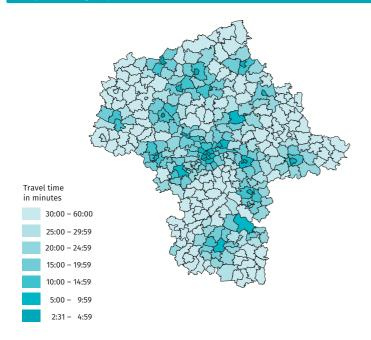


General hospitals in 2017

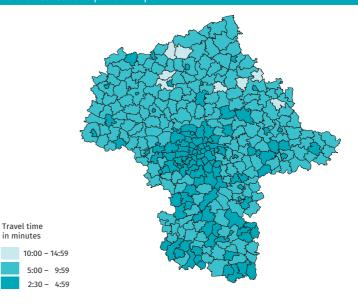
	118	General hospitals ^ª
	26 049	Beds ^a
(j)	1 288.2 thousand	Patients
	5.1	Average patient stay indays

a As of 31st December.

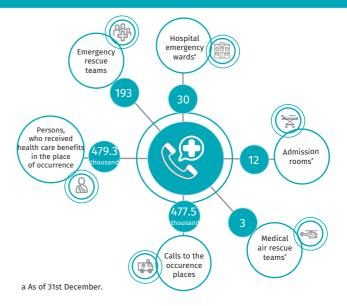
Indicator of time availability of population to the nearest hospital emergency ward in 2016*



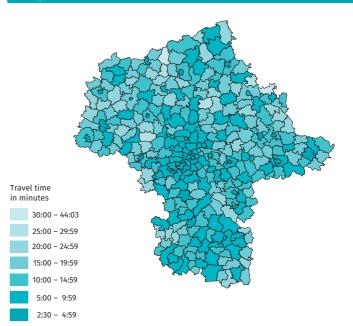
Indicator of time availability of population aged 18 and more to the nearest out-patient department in 2016*

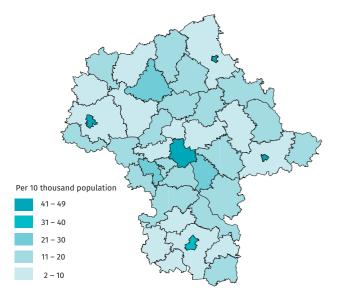


Emergency medical services and first aid in 2017



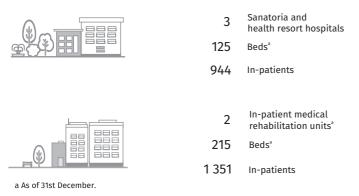
Indicator of time availability of population to the nearest emergency medical services in 2016*



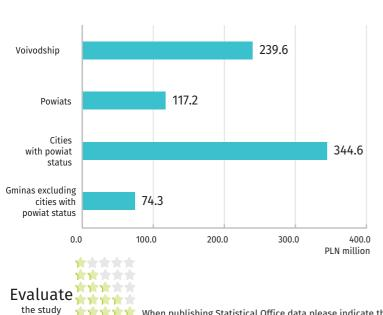


a As of 31st December

Health resort treatment and in-patient medical rehabilitation units

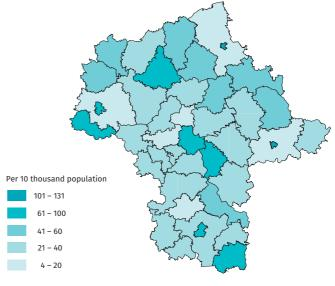




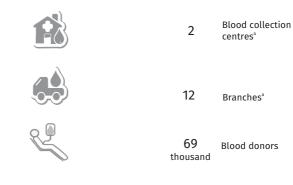


When publishing Statistical Office data please indicate the source. ****

Nurses and midwives^a in 2017

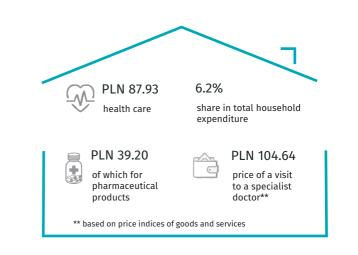


a As of 31st December.



a As of 31st December.





*Based on the experimental study - Indicators of territorial accessibility of Poland's residents to selected public utilities, co-financed from EU funds under the Operational Programme ,Technical Assistance'

https://stat.gov.pl/statystyka-regionalna/statystyka-dla-polityki-spojnosci/statystyka-dla-polityki-spojnosci-2016-2018/badania/monitorowanie-obszarow-funkcjonalnych-oraz-dostepnosci-terytorialnej/