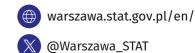
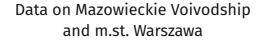


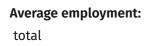
Labour market in January 2025

Statistical Office in Warszawa





Average employment and monthly gross wages and salaries in the enterprise sector *



highest increase (in %)









and support service activities







Transportation

and storage

Average wages and salaries:

highest increase (in %)

total

PLN 9740 1







110

105

100

95

Construction



and support service activities

2023

PLN 10177 1





Indices of the number of the registered unemployed

at the end of month

(previous month=100)



Industry

2024

m.st. Warszawa

Accommodation

and catering



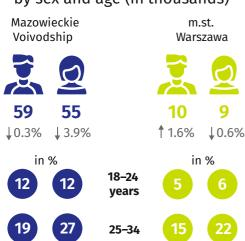
Administrative and support service activities

105.2

2025

at the end of month by sex and age (in thousands)

Registered unemployed persons











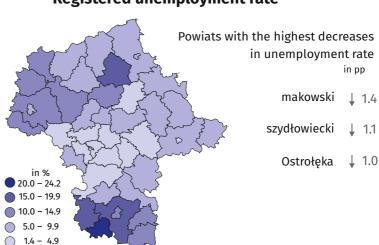


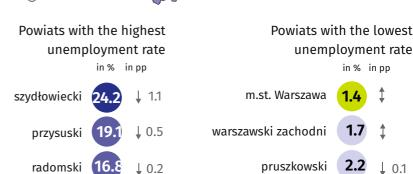


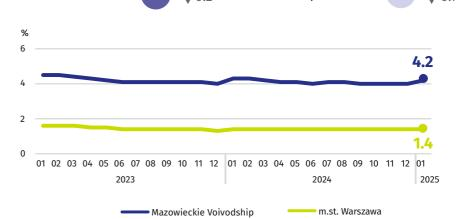
Registered unemployment rate

01 02 03 04 05 06 07 08 09 10 11 12 01 02 03 04 05 06 07 08 09 10 11 12 01

Mazowieckie Voivodship



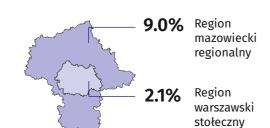




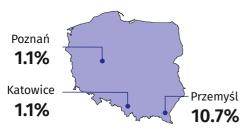
Registered unemployment rate in regions of Mazowieckie Voivodshp

55 years

and more



Cities with powiat status with the lowest and highest unemployment rate in Poland





^{↑↓↑} increase/decrease/no change compared to January 2024

^{*} In enterprises employing more than 9 persons.