
Statistical Office in Warszawa

warszawa.stat.gov.pl/en/




Data for Mazowieckie Voivodship in 2018 (preliminary)

### Most often, accident at work includes:

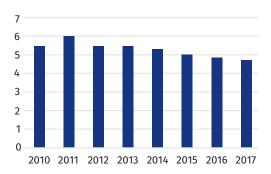


## Persons injured in accidents at work\* 10154 total other injury serious fatal 0

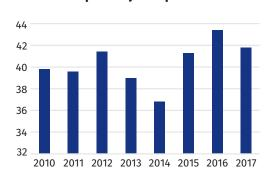
# upper limbs 39% lower limbs 38% Location of injury 9% head neck, back, spine 4% torso and internal organs whole body and its various parts



## Persons injured in accidents at work per 1000 employed persons



## Number of days of inability to work per 1 injured person





\*Excluding accidents in private farms in agriculture.

<sup>\*\*</sup>Doctors, nurses, midwives, specialists in emergency medical services, veterinarians, dentists, laboratory diagnosticians, pharmacists, other health professionals.